WIPSWM

WALL MOUNT BRACKET

Surface Mount Wall Bracket



Key Features

- Aluminium alloy material with surface spray treatment
- Wall mount bracket
- Can be used with WIPSJB, WIPJBVDV, WIPJBBV and WJBEEV junction boxes

The Genie WIPSWM is a surface mount wall bracket that can be used in conjunction with WIPSJB, WIPJBBV, WIPJBVDV and WJBEBV junction boxes.

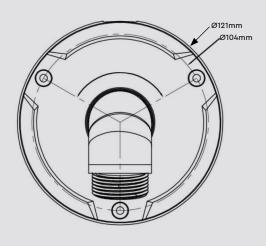


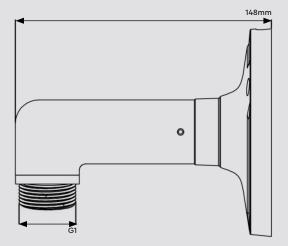


Specification

Material	Aluminium alloy
Colour	White
Working Temperature	-40°C ~ +60°C (-40°F ~ +140°F)
Working Humidity	10% ~ 90%
Load Bearing	The wall must be strong enough to withstand at least 3 times the weight of the camera and bracket.
Dimensions	Ø121 × 148 mm
Weight	350g

Dimensions





Product Images



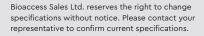
WIPSWM + WIPSJB



WIPSWM + WIPJBVDV



WIPSWM + WIPJBBV



Sales +44(0)1707 330541 Enquiries sales@genieproducts.co.uk Website www.genieproducts.co.uk

